



CEPHALOCON APAC 2018 THE FUTURE OF STORAGE

22-23 March 2018 | BEIJING

Erasure Code at Scale

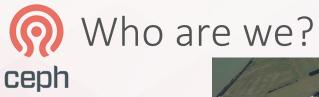
Tom Byrne

Science and Technology Facilities Council





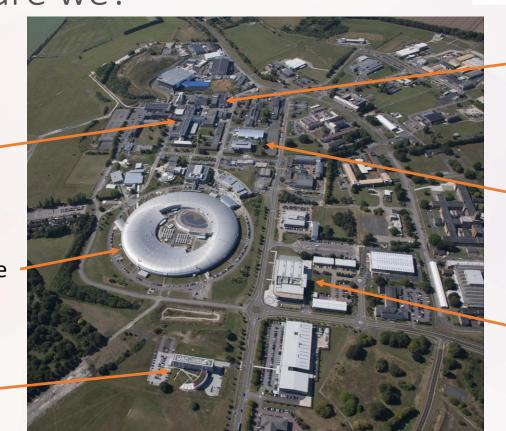




Particle Physics Department

Diamond Light Source

European Space Agency





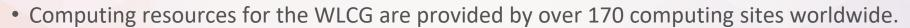
Central Laser Facility

Scientific Computing Department

RAL Space







- RAL is one of the 5 biggest sites providing 30PB of disk, 30PB of tape storage and 25,000 cores
- The raw data from the experiments is stored on tape at CERN and at another site. This means that while it may be time consuming is possible to regenerate data if it is lost.

42 countries
170 computing sites
2 million jobs run every day
750,000 computer cores
400 petabytes on disk
400 petabytes on tape



Grid storage requirements



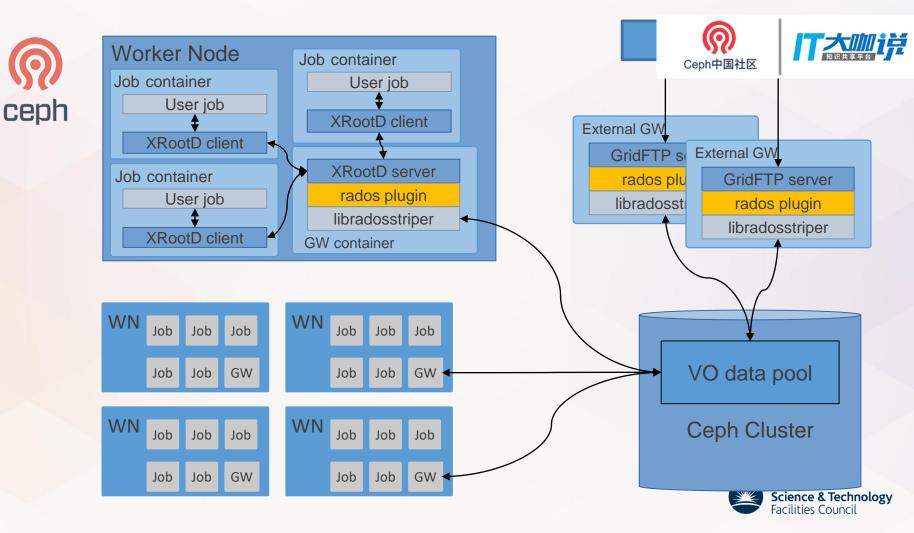
- Storage at grid sites has traditionally been 'POSIX like'
 - No real need for this, each experiment keeps track of files, Tier-1 storage is already mostly used as an object store
- HTC, not HPC
 - No requirement for low latency
 - LHC experiments can easily parallelise their workflows, so overall throughput for data transfers is the key measurement
- Grid protocols are used for transfers
 - For transfers to other sites a protocol called GridFTP is used
 - For jobs analysing data a protocol called XRootD is used




The beginnings of 'Echo'

- In 2014, we started looking into Ceph for replacing our disk only storage.
- Very tight £/TB limit which necessitated EC and large storage nodes
 - No SSDs for journals
- We wrote plugins for the grid protocol servers on top of libradosstriper
 - We did try getting the experiments to use S3, but limited success so far
- Erasure Coding Ceph High Throughput Object Store







- 60 storage nodes with ~13 PB total raw space
 - 36 6TB disks (216TB 'lumps')
 - 40 HT cores
 - 128GB ram
 - 4x10Gig networking
- 5 monitors
 - SSD for levelDBs
- 5 external gateways
 - 4x10Gig networking





• Luminous (started as Jewel), with mostly filestore OSDs







- k=8, m=3
 - Gives us a 38% overhead with security against 3 simultaneous failures
 - We initially went for k=16 but we couldn't keep the cluster stable.
- plugin=jerasure
 - Default, most documentation and most widely used
- technique=reed_sol_van
 - Couldn't use any of the m=2 optimised versions
 - cauchy required careful tuning
- crush-failure-domain=host






PGs and peering

- 1024/2048 placement groups per pool
 - Low numbers of large (2TB!) PGs, makes single PG operations slow.
 - Aiming to go up to 4096/8192 PGs for the data pools soon, 1TB per PG seems reasonable.
 - The recommendations for PGs counts aren't correct for Erasure Coding, especially at scale.
- We're not seeing any performance issues with these large PGs
 - Peering after a node reboot takes ~1 minute
- Tuning to stop OSDs being marked out so aggressively
 - mon_osd_min_down_reporters=6 (from 1)
 - osd_heartbeat_grace=90 (from 20)
 - osd_heartbeat_interval=10 (from 6)





- We decided to leave racks out of the crush map
 - Reduces complexity
 - Much simpler crush map means less chance of errors
- Much better than existing system
 - Being able to take down a machine without affecting availability is great from an operational standpoint.
- Given our SLA (98% availability), losing some data availability due to the loss of power or network to entire racks is acceptable
 - Hasn't happened yet! •



default host ceph-sn830

osd.1080

osd.1081

osd.1082

osd.1083

osd.1084

osd.1086

osd.1087

osd.1088

osd.1089

osd.1090

osd.1092

osd.1093

osd.1094

osd.1095

osd.1096

osd.1097

osd.1098

osd.1099

osd.1100

STATUS

[root@ceph-adm1 ~]# ceph osd tree

11221.63574 root

5.45799

5.45799

5.45799

5.45799

5.45799

5,45799

5.45799

5.45799

5,45799

5,45799

5,45799

5.45799

5.45799

5,45799

5,45799

5.45799

5.45799

15799

191.03000

CLASS WEIGHT

TD

-1

1080

1081

1082

1083

1084

1086

1.087

1088

1.089

1090

1092

1093

1094

1095

1096

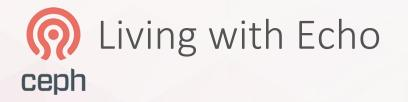
1.097





- Objects range from 10s of MBs to 10s of GBs in size
- Libradosstriper stripes objects into 64MB chunks
 - Leads to 8MB shards on disk
 - Lots of work has been done to optimise file transfers speed based on stripe size.
- In testing, large k+m pools and default stripe size lead to hilariously small/distributed objects
 - A 1GB object ends up as 3K shards. Object might be present on every OSD!
 - Losing a single PG turns into a complete disaster

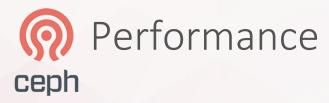




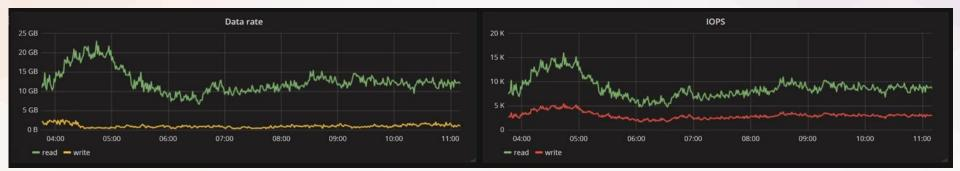


How has Echo been to maintain operationally?

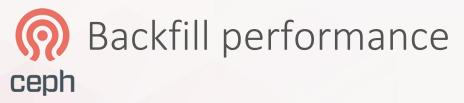




- In general, Echo's performance has been good
 - Sustains >10 GB/s, >10k IOPS happily
 - Ceph has handled everything we have thrown at it, no sign of a bottleneck yet.
- Most of the problems have been on the external gateways
 - memory usage, port exhaustion due to misconfiguration
- Gateways on worker nodes has worked spectacularly well

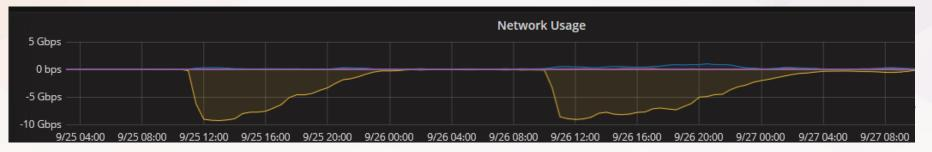








- Issues impacting cluster performance were seen with default backfill settings, reducing number of objects per scan helped
 - osd_backfill_scan_max=64 (from 512)
 - osd_backfill_scan_min=16 (from 64)
- The bottleneck on backfilling speed when adding nodes to Echo has been the new nodes networking
 - Will happily saturate the 10gig cluster network interface



Speaking of backfilling...

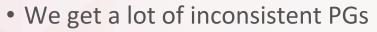
- In August we encountered an EC backfill bug when adding 30 new nodes to the cluster.
 - <u>http://tracker.ceph.com/issues/18162</u>



- A read error on an object shard on any existing OSD in backfilling PG will:
 - crash the primary OSD, and the next acting primary, and so on, until the PG goes down
 - Misdiagnosis of the issue lead to the loss of an Atlas PG, 23,000 files lost
- Any backfilling in the last 6 months has required babysitting
 - High disk failure rate coinciding with this bug caused an operational nightmare
 - Leaving disks with any pending sectors in is risky
 - Bug now fixed in 12.2.3 ☺







- 5-10 a week
 - operational pain!
- 80% are due to bad sectors on otherwise healthy disks
- These inconsistencies are inevitable and harmless on high *k+m* EC pools
 - Fixed with a simple 'ceph pg repair'
 - HEALTH_ERR seems like overkill
 - Our healthy cluster is in this state for 10+ hours a week, monitoring 'ceph health' for callouts is becoming tiring.



Inconsistent PGs (cont.)



- RAID cards have been very good at background scrubbing, repairing errors
- We have had to remove hundreds of disks that were not fit for replacement (by the vendors metrics)
 - This was exacerbated by the EC backfill bug
- Dealing with health disks with a few media errors has been a unexpected workload on us
 - We have had to spend time on a disk recycling scheme as a short term solution but that is not sustainable long term Ceph has to deal with the media errors.
- Ceph has been very fragile in this regard
 - Lots of layers between spinning rust and the storage logic, so it doesn't have the same ability to try and fix issues
 - Can this be improved with BlueStore?
 - Healthy disks do occasionally pick up media errors. Are we really going to have to pull them out, reformat them and then put them back into the cluster?



© CRUSH map management

- We made the decision to manually manage Ceph
 - configuration management stops at ceph.conf
 - ceph-deploy is fine for bulk OSD creation
- Bulk changes to cluster layout done via manual edits
 - OSD addition, removal and reweighting for whole hosts
 - A few helper scripts (awk) to do host weight calculations, bulk reweights, and diffs between versions
 - crush map changes tracked in git
- The second half of the Echo was deployed this way last year
 - Planning to do the same for the next generation (and the following generation) this year
 - 120 more storage nodes to go in this year



commit c645 Author: roo Date: Wed





Weight ceph-sn889 up to 100% ~TB

commit 0cebc4731cc6b3ae48c2a0d702b9dc675c50f654 Author: root <root@ceph-adm1> Date: Wed Nov 8 16:19:00 2017 +0000

Weight ceph-sn882 up to 100% ~TB

commit 78e1a8ad0a3f887686540990146cefa23e0317ef Author: root <root@ceph-adm1> Date: Wed Nov 8 16:17:22 2017 +0000

CRUSH map from cluster ~TB

© CRUSH map management (cont.)



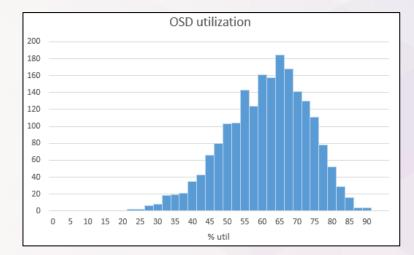


- Bulk addition/removal of 1000s of OSDs using 'ceph osd crush add/rm/reweight' was not so great
 - Prolonged peering, 1000s of new crush maps being pushed out, no ability to roll back.
 - manual crush map edits has a much lower impact on the cluster
 - error prone however
- Would be good to have a transactional, session-y tool to do this
 - Start a new 'session'
 - make changes (crush add/rm/reweight) offline
 - and then execute as one crushmap change (and rollback if needed)





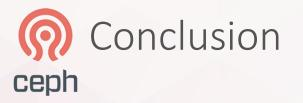
- Echo has a large spread in OSD utilization
- Reweight by utilization is effective in reweighting the 'full' OSDs down
 - Still left with a long tail of empty OSDs
 - Currently run once a week
- Balancer mgr module seems promising
 - Using the crush-compat mode on our development cluster with good results











- Echo's first year in production has been encouraging
 - Ceph has handled everything we have thrown at it, and exceeded expectations while doing it
- Echo is growing!
 - Dealing with disk errors as the cluster scales and the hardware ages is going to be interesting
 - Better tools for crush map management would be helpful
- Erasure coding on large storage nodes is proving to be an effective 'cheap' storage solution for our use case
 - EC was definitely a gamble when we started, but we have a great deal more confidence now







Thank you

